



#### **APPLICATIONS**

- Convention centers, exhibit halls
- Corporate training rooms, ballrooms
- Athletic venues, sports facilities, health clubs
- · Houses of worship
- · Malls, airports

#### **FEATURES**

- · High intelligibility with exceptional uniform coverage
- · Consistent, wide dispersion up to 16 kHz
- True coaxial loudspeakers with HF compression drivers
- Tru-Phase<sup>™</sup> high-frequency waveguide
- Patented Carbon Ring Cone Technology™
- Spring loaded Drop-Stop<sup>™</sup> installation assistant tabs support the back can on the included rails and C-ring to simplify installation
- Uniquely designed tile bridge support rails and snap-on C-ring support plates prevent sag
- Twist-Assist<sup>™</sup> loudspeaker face retainer tabs for fast and easy installation
- ¾-inch and 1-inch knock-outs on the sides of the back can
- External loop-through Euroblock connectors
- Rear cover with integrated cable clamp (strain relief) and optional conduit knockout
- Selectable 8 ohm or 70V/100V operation
- · Back can and face-only packages available
- · Five year warranty

Easily fitting locations where larger models cannot, the D SERIES **D5** provides designers and installers with an exciting new tool for high-end ceiling-mount loudspeaker systems. This innovative product provides performance normally associated with 6-inch or larger models, at a 4-inch budget. The D5's capabilities include powerful, clear paging, background music, and mid-level foreground music, while uniform voicing technology makes it easy to combine the D5 with other members of the Distributed Design product family. The D5 is particularly effective when augmented with the D10SUB or larger full-range models in the series.

True coaxial design boasts separate magnets for the LF and HF drivers for reduced distortion and industry-leading sensitivity. Providing 3 dB to 6 dB greater output level than competing products, the D5 typically requires only half the amplification power. The proprietary **Tru-Phase™** waveguide and perfectly centered driver produce a consistently wide conical polar response up to 16 kHz. Community's patented **Carbon Ring Cone Technology™** increases the effective cone area to further reduce distortion while reinforcing the cone for improved durability.

Exclusive **Drop-Stop**<sup>TM</sup> and **Twist-Assist**<sup>TM</sup> tabs allow single-handed placement to speed installation and reduce labor time. Drop-Stop's spring-loaded legs support the back can on the included tile rails and snap-on C-ring, so that the installer no longer needs to hold the can against the tile while tightening the clamps. Twist-Assist performs a similar function for the baffle assembly: when the loudspeaker back cans are pre-installed into a conduit system for termination at a later date, a simple twist of the baffle into the back can brings the Twist-Assist clips together, supporting the baffle assembly while the installer fastens the screws.

The front-face wattage selector switch enables quick adjustment of 70V/100V tap levels. A variety of installation accessories are available to accommodate different ceiling materials. The D5 face-only assembly and back can are also available for separate purchase.



### **D SERIES**

# D5

# TWO-WAY 5-INCH HIGH OUTPUT CEILING MOUNT LOUDSPEAKER

## Distributed Design









### **SPECIFICATIONS**

Operating Range: 65 Frequency Response: 80 Max Input Ratings (8 ohm): 10 28 Transformer Taps—70V: 60 100V: 60 Distortion—10% Full Power: 2n: 500 Hz 2.8 2 kHz 1.1	vo-way, full-range, coaxial ceiling loudspeaker, 8 ohm or 70V/100V operation  i Hz - 22 kHz  i Hz - 20 kHz (±5 dB)  iiiiiiiiiiiiiiiiiiiiiiiiiiiiiiiiiii
Frequency Response: 80  Max Input Ratings (8 ohm): 10 28  Transformer Taps—70V: 60 100V: 60  Distortion—10% Full Power: 2n 500 Hz 2 kHz 1.1	Hz - 20 kHz (±5 dB)  10W continuous, 250W program (a volts RMS, 63 volts momentary peak (a volts RMS, 63 volts momentary peak (a volts RMS, 7.5W and low impedance (a volts RMS) (a volts RMS) (a volts momentary peak (a volts RMS) (a volts RMS) (a volts momentary peak (a volts RMS) (
Max Input Ratings (8 ohm): 10 28  Transformer Taps—70V: 60 100V: 60  Distortion—10% Full Power: 2n. 500 Hz 2.8 2 kHz 1.1	10W continuous, 250W program 3 volts RMS, 63 volts momentary peak 10W, 30W, 15W, 7.5W and low impedance 10W, 30W, 15W 10W, 30W 10W 10W, 30W 10W 10W, 30W 10W 10W, 30W 10W 10W 10W 10W 10W 10W 10W 10W 10W 1
28 Transformer Taps—70V: 60 100V: 60  Distortion—10% Full Power: 2n. 500 Hz 2.8 2 kHz 1.1	volts RMS, 63 volts momentary peak  W, 30W, 15W, 7.5W and low impedance W, 30W, 15W  Id Harmonic 3rd Harmonic 32% 0.43% 14% 0.35% 48% 0.01%  Id Harmonic 3rd Harmonic 12% 0.42% 30% 0.15%
100V: 60  Distortion—10% Full Power: 2n 500 Hz 2.8 2 kHz 1.1	MV, 30W, 15W  Id Harmonic 3rd Harmonic 32% 0.43% 14% 0.35% 48% 0.01%  Id Harmonic 3rd Harmonic 12% 0.42% 30% 0.15%
500 Hz 2.8 2 kHz 1.1	32% 0.43% 14% 0.35% 48% 0.01% Id Harmonic 3rd Harmonic 12% 0.42% 30% 0.15%
	12% 0.42% 30% 0.15%
500 Hz 1.1 2 kHz 0.3	16% 0.03%
, , ,	dB SPL (125 Hz to 12.5 kHz 1/3 octave bands) dB SPL (250 Hz to 4 kHz speech range)
Maximum Output: 11	3 dB SPL / 119 dB SPL (peak 8 ohm)
Nominal Impedance: 8 c	phms
Minimum Impedance: 6.9	9 ohms @ 250 Hz
	5º conical (1 kHz to 6 kHz) 10º conical (500 Hz to 6 kHz)
Axial Q / DI: 4.5	5 / 6.5, 500 Hz to 6 kHz
Crossover Frequency: 1.6	6 kHz
Recommended Signal Processing: 65	Hz high pass filter
	T1 x 5-inch T1 x 1-inch exit compression driver
Driver Protection: Se	elf-resetting solid state circuit breaker
Input Connection: 4-p	position Euroblock connector
Controls: Fro	ont-face wattage / low impedance selector switch
Enclosure: Co	prrosion-resistant zinc plated steel
Mounting/Rigging Provisions: 4 s	steel mounting clamps with 3-inch grip range
Grille: Po	owder coated steel with safety line, white finish, paintable
Baffle: Re	eflex loaded UL 94V-0 rated ABS
Safety Features: 4 x	x safety hang points
	TL listed to comply with UL1480, UL2043 and CSA60065. uitable for use in air handling spaces per NFPA 70 and NFPA 90.
	5-FO Face-Only Assembly 15-BC Back Can
Required Accessories: Ele	ectronic high pass filter
Supplied Accessories: C-	Ring supporting plate, tile support bridge rails, grille, paint mask, cut-out template, flat screwdriver
D4	15-FAR Face Adapter Ring 15-CATR Can Adapter Ring / Trim Ring 15-NCB New Construction Bracket
	768 inches (248.1 mm) bezel diameter 788 inches (172.4 mm) can depth
Cutout Diameter: 8.7	75 inches (222 mm)
Weight: 10	1.4 lbs (4.7 kg)

#### NOTES:

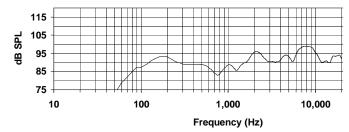
- 1. Sensitivity: Half space pink noise measurement at 6 ft (1.8 m) at 20% power; extrapolated to 1 meter and an input of 2.83 volts RMS.
- 2. Watts: All wattage figures are calculated using the rated nominal impedance.
- 3. Frequency response and sensitivity are half-space measurements.

### **D SERIES**

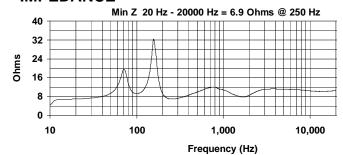
# D5

# TWO-WAY 5-INCH HIGH OUTPUT CEILING MOUNT LOUDSPEAKER

### **FREQUENCY RESPONSE**



### **IMPEDANCE**



BEAMWIDTH

1000

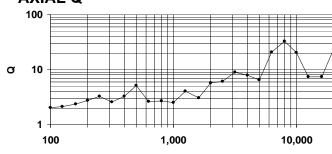
100

100

1,000

10,000

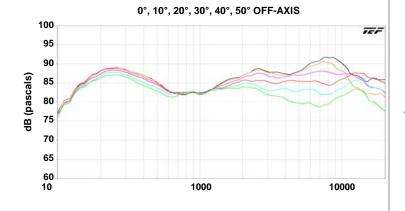
### **AXIAL Q**



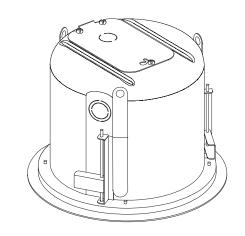
Frequency (Hz)

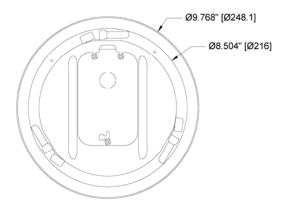
Frequency (Hz)

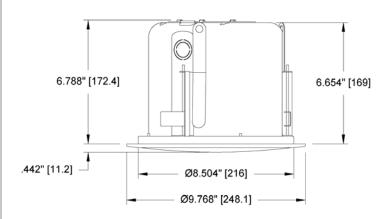
### **DISPERSION DEVIATION**

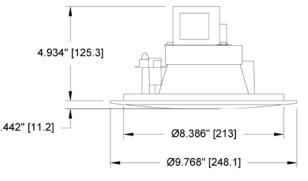


### **DIMENSIONAL DRAWINGS**



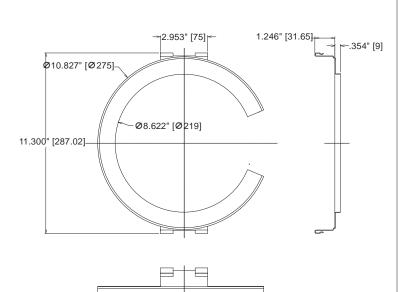







D5-FO Face-Only Assembly

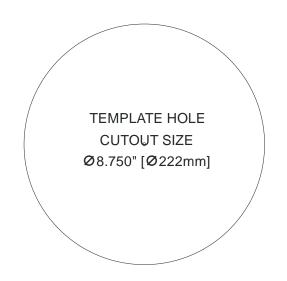
### **INCLUDED ACCESSORIES**



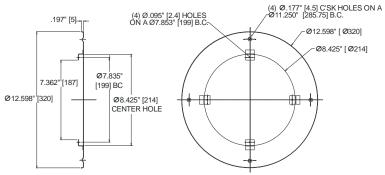


C-RING

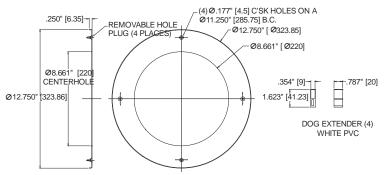
TILE BRIDGE RAILS



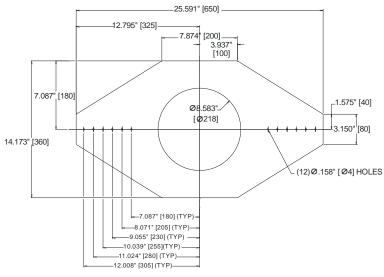
### **OPTIONAL ACCESSORIES**



FACE ADAPTER RING



CAN ADAPTER / TRIM RING



NEW CONSTRUCTION BRACKET



### **ARCHITECTURAL SPECIFICATIONS**

The loudspeaker system shall be a two-way, full-range ceiling mount system with a 5-inch low frequency transducer with patented Carbon Ring Cone Technology™ and a coaxially mounted 1-inch exit high frequency compression driver. The drivers shall be connected to an integral crossover with a crossover frequency of 1.6 kHz, with a self-resetting solid state circuit breaker for driver protection.

The loudspeaker baffle assembly (part no. D5-FO), or face-only, of the loudspeaker system shall be available without the back can for installations where the back cans are pre-installed and the loudspeaker baffle is inserted at a later date. The paintable loudspeaker baffle shall be constructed of UL 94V-0 rated ABS material and include Twist-Assist™ face retainer tabs for easy insertion into the back cans. A paintable steel grille with a durable white powder coat finish shall be included.

The back can provided with the ceiling loudspeaker system, or sold separately as part no. D45-BC, shall be constructed of corrosion-resistant zinc plated steel featuring spring loaded Drop-Stop™ installation assistant tabs. The back can shall include a recessed termination box with a removable locking connector with screw terminals for secure wire termination with "loop through" ability. Strain relief will be provided by a clamping mechanism for use with plenum rated cable or conduit.

The system shall have an amplitude response of 80 Hz to 20 kHz (+/- 5dB) and a low impedance (8 ohm) input capability of 28V RMS. The sensitivity at 1W/1m shall be 93 dB (125 Hz to 12.5 kHz, 1/3 octave bands). The loudspeaker system shall have a conical coverage pattern of 130 degrees from 500 Hz to 6 kHz. The nominal system impedance shall be 8 ohms (in low impedance setting).

The system shall be equipped with a 60W high performance autoformer for use in 70.7V or 100V distributed audio systems, with 60W, 30W, 15W and 7.5W taps available in 70.7V distributed systems (60W, 30W and 15W taps available in 100V distributed systems). An easily accessible front-face tap selector switch located on the front baffle, which is concealed by the supplied removable grille, shall be available for selecting autoformer and low impedance settings.

A snap-on C-Ring supporting plate and two tile support bridge rails shall be included. The loudspeaker system shall have a bezel diameter of 9.768 inches (248.1 mm), a can depth of 6.788 inches (172.4 mm) and weigh 10.4 lbs (4.7 kg). There shall be available an optional Can Adapter/Trim Ring for retrofit installations of the loudspeaker system into an existing larger industry back can or into an existing but oversized ceiling hole up to 11 inches (279 mm) in diameter, and an optional New Construction Bracket for installing the loudspeaker system in new construction before drywall or plaster is put into place. An optional Face Adapter Ring to mount the D5-FO loudspeaker baffle into an existing back can for retrofit installations shall also be available.

The system shall be ETL listed to comply with UL1480, UL2043 and CSA60065 and suitable for use in air handling spaces per NFPA70 and NFPA90.